

GlobalData Explorer

Harness the Power of Comparable Data & Insights

Academia



Comparing GlobalData Explorer to MarketLine

Ö

GlobalData Explorer includes everything MarketLine provides, plus a whole lot more...

GlobalData Explorer	EXCLUSIVE EXPLORER CONTENT	Company Filings Sector Reports	Deeper Market Data Output Deeper Market Data Job Analysis	Advertising Database Surveys	COVID-19 Country dashboard Themes	Product Launch Analytics
	Market line	Deals & Partnerships Fartnerships Industry Profiles	Macroeconomic & City Indicators	Country & City Profiles Company Intelligence	Market Values & Volumes Forecasts	News Tenders

Market Analyzer

Explore, analyze and visualize data across multiple dimensions such as sector, category, and geography, providing data at the macroeconomic, industry and company level, with the ability to add measures for multiple segments and regions in a single search.

Sector Activity Indicators

Tracking the movement of stock prices of leading sector specific companies, volume of job postings, financial deals and sentiment of news releases and company filings

Product Launch Analytics

Capturing the latest FMCG launches in the global retail space that stand out from the competition and have the potential to be a disruptive presence in the market.

Global Ads

CROSS -SECTOR &

MARKET DATA

ALTERNATIVE

DATA

Real-time advertising intelligence for more than 950K adverts and content posts, providing advertising intelligence from the world's leading brands for over 50 markets globally

Healthcare Provider Dashboard

Comprehensive and up-to-date information on hospitals, physicians and other healthcare providers for 25 countries

Surveys

Data from polls and surveys related to consumer and enterprise concerns, priorities, adoption trends and outlook for the future

Tenders

Database containing over 15 million tenders and contracts, with an average weekly publication of over 22K tenders

Company Filings

Granular intelligence into the key factors shaping competitor and customer performance

Theme Evolution Indices

A set of indices monitoring the global evolution of 15 of the most prominent emerging technologies

Smart Money Analytics

Data and insight on venture investments, identifying who the leading investors are across different regions, countries and trends

Access job listings from the career pages of companies in your sector to uncover hiring trends

Reports

EXPERT

ANALYSIS

The latest reports curated by industry experts covering sector activity, Hot Topics, Innovation, Trends and more

THEMATIC

RESEARCH

BUSINESS

FUNDAMENTALS

Real-Time Intelligence

Latest industry-leading cross-sector analysis delivering actionable intelligence on recent events & announcements

Analyst Engagement

Frictionless access to analysts for further insights when required, and access to regularly scheduled indepth webinars

Thematic Research

Monitoring and analysis of the top ten themes disrupting industries globally

Theme Evolution Indicator

Tracking the global evolution of the 15 most prominent emerging technologies

Macroeconomic Data

Historical and forecast macroeconomic, sociodemographic and sector intelligence for 200+ countries

City Profiles & City Economics

Socio-economic and demographic intelligence down to the city level for 3,000+ cities across 148 countries globally

News Database

Up-to-the-minute business news, insight and opinion on all industry, regional and company developments

Deals Database

Comprehensive repository providing real-time tracking of latest cross-sector M&A activity

COVID-19 Country Dashboard

An expansive database, leveraging tools and analytics to understand the full impact of COVID-19 across sectors, regions and companies

Job Analytics

Influencers

GLOBALDATA EXPLORER

Track social media (Twitter) discussions led by key opinion leaders

Company Database

Integrated view of a company with related market data, reports, insights, deals and fundamental information in one place

A Versatile Resource For Multiple Academic Courses



Meet the needs of multiple disciplines and departments with cross-sector coverage including:

Sector Coverage	Sub-sector Coverage			
Aerospace and Defence	Aerospace C4ISR & Electronic Warfare Homeland Security	Infrastructure, Logistics & SupportLandMaritime	Simulation & TrainingSoldier SystemsUnmanned	• Weaponry
Agriculture & Forestry				
Automotive	Parts and Tires	Vehicles Manufacturing	Aftermarket	Vehicles Dealers
Business and Consumer Services				
Construction	Commercial Energy & Utilities	IndustrialInfrastructure	InstitutionalResidential	
Chemicals				
Real Estate				
Consumer Goods	Non-Alcoholic BeveragesAlcoholic BeveragesFood	Baby CareCosmetics & ToiletriesOver-the-Counter Healthcare	Household CarePet CareTobacco and Tobacco Products	Clothing & FootwearElectricalsHome
Packaging	Metals and Glass Containers	Paper Packaging		
Oil & Gas	Oil & Gas Equipment and Services	Oil& Gas exploration and Production	Refining and Marketing	Storage and Transportation
Power& Utilities	• Utilities			
Financial Services	Banking	Capital Markets	Cards & Payments	Insurance
Government and Non-Profit Organisations				
Industrial Goods & Machinery				
Mining	Bauxite Chromium Coal Copper	DiamondGoldIron oreLead	LithiumManganeseNickelPlatinum	SilverUraniumZinc
Healthcare	Medical Devices	Healthcare Providers	Pharmaceuticals	
Retail	Wholesale			
Technology , Media and Telecom	• Technology	• Telecom	• Telecom	
Travel and Tourism	• Lodging	Casinos and Gambling	Travel services	Airlines
Transportation, Infrastructure and Logistics				
Food Service	Cost Operator	Profit Operator	Catering Services	
Sports				

Introducing GlobalData Explorer

Unique and comparable insights into the world's largest sectors



Cross-sector Industry Data & Analysis

Users can explore, track and compare industries, economies and companies all on one platform.



1,200 Expert Analysts and Researchers

Tap into the collective knowledge of extensive cross-sector experience and industry insight



One Platform. One Taxonomy

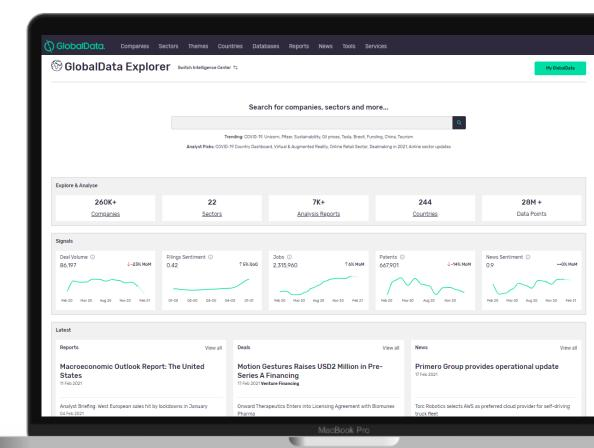
Access real-time information structured into a single taxonomy and navigate comparable data effortlessly



28 Million Data Points

All accessible via powerful and intuitive search functionality





Explore. Track. Compare.



Unrivalled sector, macroeconomic and company coverage that empowers students to explore their discipline with ease





Explore

Explore cross sector industry intelligence and access unique datasets to spot global trends and gain a complete picture of the industries and market dynamics you're researching.



Track

Track emerging industry innovations, providing students and faculty with unique and timely insights that sets your research capabilities apart from other educational institutions.



Compare

Access consistent and comparable realtime data, all structured into a single taxonomy, enabling you to compare sectors and market drivers with ease.

Cross-Curricular Academic Solutions



Cross-sector intelligence that can benefit students and faculty from across a range of academic disciplines



An all-in-one business resource

Meet the needs of students and educators from multiple disciplines and departments



Save time

Waste less time researching with a fully intuitive and easy to use platform



Develop knowledge

Encourage greater exploratory learning by providing a best-inclass business information resource



Speed up lesson planning

Incorporate real life examples and keep learning material at the forefront of market developments



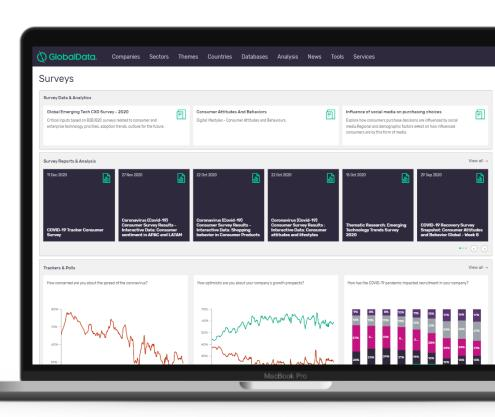
Access credible data

And research & analysis for research projects, faculty white papers and student coursework



Position your institution

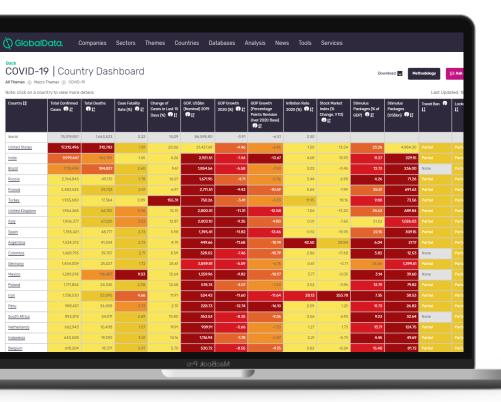
Differentiate the curricula with thought leadership content and position as a market leader



The Value in Our Academic Solution



Streamline the research process and enable students and faculty to work smarter and faster





Technology Transfers

Identify emerging commercial opportunities; value your IP and profit from the right licensing partners and deal structures



Enrich Academic Research

Help students enhance their academic research with credible, real-time data and insights



Trusted Partner

Give students access to the same intelligence used by blue chip companies globally



Global Coverage

Providing intelligence to the world's largest companies, GlobalData's coverage includes all major sectors companies and countries



Accessibility

Promote anytime, anywhere learning; available on or off campus via simple IP based authentication



Analytics Tools

Access a suite of tools, designed to help you collate and dissect the information you need faster

Supporting a Range of Roles Across Academia



An invaluable resource for your academic courses, faculty members and students

Students & Academic Researchers

Improve quality of academic outputs

Improve and substantiate coursework and research efforts by identifying real life examples of academic theories and models. Waste less time researching with powerful search capabilities on an intuitive, easy-to-use platform

Lecturers & Professors

Increase research efficiencies

Access credible data, research and analysis to enrich personal research projects and white papers.
Facilitate lesson planning and develop teaching materials that use real life industry examples and the latest market data

Academic Librarians

Advance academic achievement

Support a wide range of students and staff from multiple disciplines with an easy to access cross-sector platform that provides market-leading real-time data and intelligence for their research objectives

Deans & Directors

Increase student enrolments

Support a wider range of courses with access to multi-sector intelligence and offer students access to the same world class data used by corporates. Enhance the credibility of teaching staff and the institution by aiding with more research projects and white papers

Technology Transfer Offices

Commercialize
Intellectual Property

Assess invention disclosures and understand the sector landscape of the world's major industries, assessing how best to commercialize IP. Identify potential investors and alliances to support ongoing or new ventures and research



GlobalData Explorer Solution

Overview of the platform, it's value and how each section helps



Homepage



28M+

Data Points

Primero Group provides operational update

Value

Explore with ease using a powerful and intuitive search interface that enables you to find the content relevant to you and discover connected data and insights that enrich your research objectives.

Description

Designed to make your market research more effective, the homepage is your gateway to exploring and analyzing all that GlobalData Explorer has to offer.

+ Signals

Filter signals from noise and keep an eye on the signal trendlines that warn you of key industry movements



Latest Reports & Deals

Review all the latest reports published on GlobalData Explorer and see the latest deals taking place across all industries covered



22

Sectors

GlobalData Explorer Switch Intelligence Center

Explore & Analyse

States

260K+

Companies

Macroeconomic Outlook Report: The United

Trending Topics

Explore the latest trending topics and assess analyst picks all from the homepage

Search for companies, sectors and more..

7K+

Analysis Reports

Motion Gestures Raises USD2 Million in Pre-

Series A Financing

244

Countries

Companies

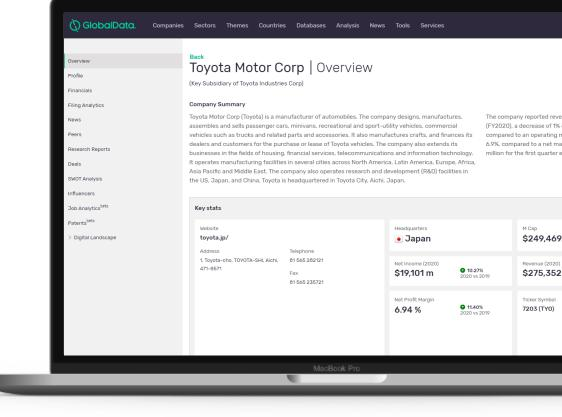


→ Value

A 360 degree view of over 600,000 companies driven by qualitative and quantitative insights enables you to benchmark performance, monitor company activity, and identify M&A opportunities.

→ Description

Gain transparency and access a fully integrated view of a company with all related market data, reports, insights, deals and fundamental information in one place. Identify trends or conduct analysis and benchmarking to discover who are the industry leaders, laggards, and disruptors.



+ Screen Companies

Use your customized selection criteria to build and refine a bespoke universe of relevant Companies



Identify the key players across Sectors & Geographies, in addition to the top Advisors & Investors, and the Leaders & Disruptors of emerging tech

+ Know Your Competition

Minimize time spent tracking the competition with a 'one stop shop' of multiple types of competitor intelligence

Sectors

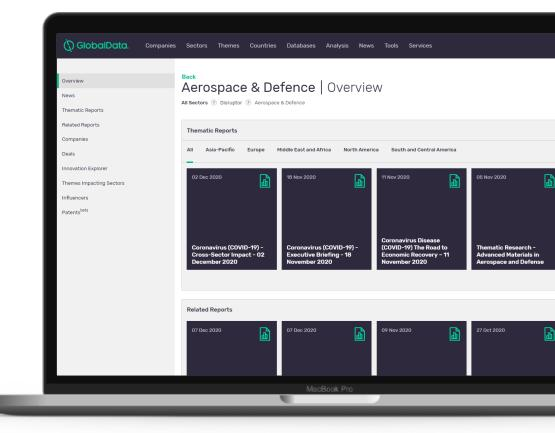


→ Value

Access all of GlobalData Explorer's data and insights organized into sectorspecific dashboards. Monitor sector trends and track market behaviour, sector value and the key innovations shaping the future of each sector covered.

Description

Gain a comprehensive view of sector related data and analysis including size, forecasts, recent developments, deals, key companies and reports. Access data and expert analysis, enabling you to spot opportunities and risks early by staying on the pulse of changing sector dynamics.



Monitor Trends

Keep up to date on essential news and M&A activity and analyse the key themes impacting sectors

+ Related Reports

View industry specific reports such as Trends Reports, Trackers, Company Analyses, Deals Activity Reports and analyst opinions

+ Leading Companies

Identify the key players within each sector and sub sector with Key Lists of top companies

Themes



Pipeline Drugs

Regulatory Milestones

drugs for assessing competitive drugs development landscape

An interactive, comprehensive and analytical view of Drug

thoughtleaders in your industries talking with our interactive

→ Value

Protect your business against disruptive threats and determine which themes to invest in and which to avoid. Assess what your competitors are doing in each theme available on GlobalData Explorer and predict the future of your industry.

Description

Through the early identification and tracking of major global disruptive themes, you are able to explore and assess their impact on your business and industry. Expert analysts track themes across all major companies and industries, with GlobalData Explorer providing you with access to the top ten most popular themes.

S to the top ten COVID-19 Country Dashboard Economic Recovery Scorecard Research Reports All Panorts Key Thematic Reports

(7) GlobalData.

nvestigators

Regulatory Milestones

Thematic Scorecard

Job Analytics^{beta}

Company Filings

Trackers & Polls

COVID-19 Playbook

Sector & Company Intensitybe

Indicators

Catalyst Calenda Influencers

+ List of Themes

Deep dive into 10 individual theme pages which are all backed by rich datasets

+ Thematic Reports

Insight into the key themes changing industries and the companies driving disruptive innovation



COVID-19 | Overview

recovered persons, with graphical representation for COVID-19.

Tracks information about the Investigators worldwide from

multiple sources in the public domain and offers standardized

innovation use cases of disruptive technologies by enterprises

profiles of Investigators with the added depth to the content

Databases & Analytics

Investigators

Digital Innovations

Epidemiological Indicators

Get a deeper understanding of the global pandemic, how it's progressing, and what this means for your business

Countries



→ Value

Insights into specific regional activity enables you to learn from the rapidly evolving region-specific disruption trends, while country coverage allows you to learn from unique practices and adoption trends from other regions.

→ Description

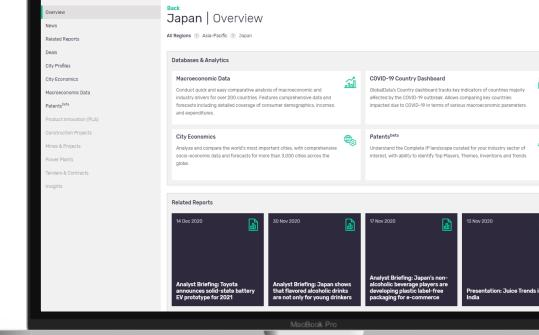
Access data and insights on over 200 countries with resources integrated from across GlobalData Explorer into country specific lenses. keep abreast of emerging trends across a range of topics impacting different geographies through geography-specific news, deals, analysis of market players, and market and product databases.

+ Discover Countries

Select individual countries, grouped by geographies, to enable easy navigation and comparison



Access analyst reports assessing insight and trends connected with each country



+ Macroeconomic Reports

Access macroeconomic reports to gain analyst insight and city profiles to get a richer picture

Reports

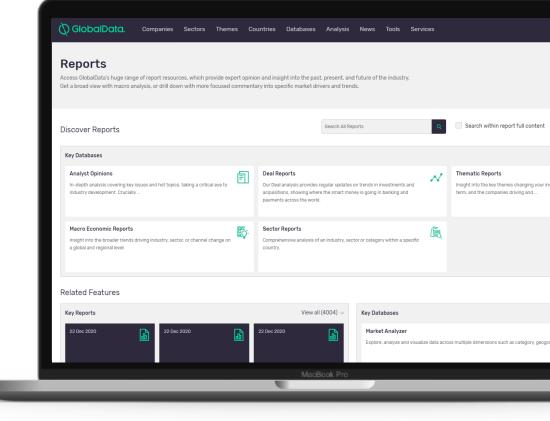


→ Value

Understand the trends and insights that are driving change and innovation across industry sectors, and identify the disruptive themes, players, and technologies impacting industries in the medium and long term.

Description

Access a huge range of report resources, providing expert opinion and insight into the past, present, and future of 22 industries including 120+ sub-sectors. Get a broad view with macro analysis, or focus on sector specific market drivers and trends.



Analyst Opinions

Analysis covering key issues and hot topics, taking a critical eye to industry developments



Deal Reports

Updates on trends in investments and acquisitions, showing where the smart money is going in banking and payments across the world



+ Sector Reports

Analysis of an industry, sector or category within a specific country

News



Latest News

28 Dec. 2020

28 Dec, 2020

27 Dec. 2020

#Aerospace and Defend

All France French Paris Renault

Saab to upgrade French forces' mobile

command and control systems

BNP Paribas Asset

Management names new head

BNP Paribas Asset Management (BNPP AM) has appointed Luiz Sorge to

for Latin America business

→ Value

Track the executive movements and strategic actions of peers, partners and competitors with up-to-the-minute business news, insight and opinion on developments. React to breaking news before your competitors to establish and maintain a competitive edge.

Description

GlobalData Explorer's News Dashboard combines Artificial Intelligence and human insight to provide the most accurate and relevant industry intelligence in real-time. Minimize time spent searching for information by having instant access to a wide range of relevant news sources.

+ Refine News

Filter news by Industry, Sentiment, Geographies, Companies and Time Period



News Analytics

Search for specific news content and drilldown into the results with the Results Analytics tool



News | Dashboard

Your Refinements france x

FDF calls for compensation for exporters

following border "chaos'

Top Stories

Search All News

BNP PARIBAS

22 Dec. 2020

Key Trends

Discover the key trends that are being discussed most in the news

Covid-19: UK activates Operation Brock

Tools



→ Value

Access a suite of functional tools, tailored to your requirements and designed to help you collate and dissect the information you need faster.

→ Description

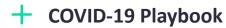
Each tool reduces the time required to answer the critical questions shaping your strategy and driving day-to-day success.

+ Build Your Own Report

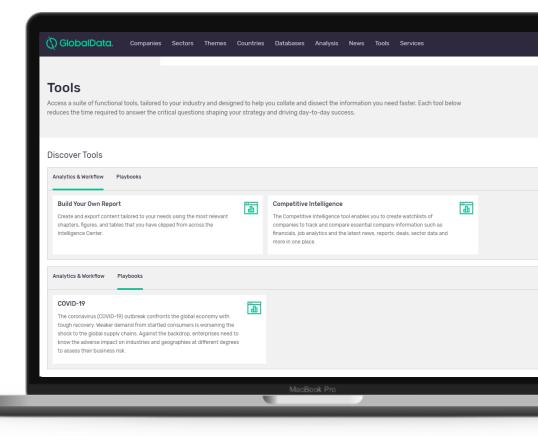
Clip and create your own bespoke reports to share with colleagues using the most relevant chapters, figures, and tables that you have clipped from across GlobalData Explorer

Competitive Intelligence

Create watchlists of companies to track and compare essential company information to understand competitor motivations and behaviors



Shore up your company's response to COVID-19 and be guided through a four step process to assess business risk





GlobalData Explorer Databases

Discover the databases available



Market Analyzers



→ Value

Analyze indicators for various markets across the globe along with their underlying macroeconomic fundamentals. Access in-depth market facts, ranging from the global to the micro level, helping you to identify winning market opportunities.

→ Description

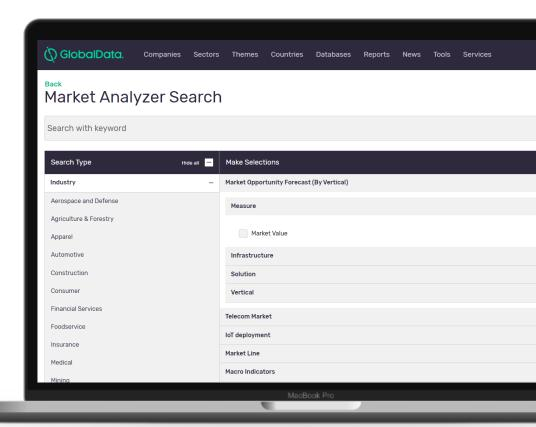
Explore, analyze and visualize data across multiple dimensions such as sector, category, and geography. A single platform that provides data at the macroeconomic, industry and company level, with the ability to add measures for multiple segments and regions in a single search.



Identify which sectors are the fastest growing in a particular country



Confirm your industry trends with underlying fundamentals in the respective economies with >700 macroeconomic measures for >200 countries



Track From All Relevant Views

Analyze markets across relevant dimensions for each sector, including channels, technologies, specialties, service types, product categories and much more

Company Filings Analytics



→ Value

Eliminate time from the competitor and customer tracking process, and access intelligence that keeps you ahead of the industry curve. Keep up to date with company announcements with instant access to all of the related company filings in one place.

→ Description

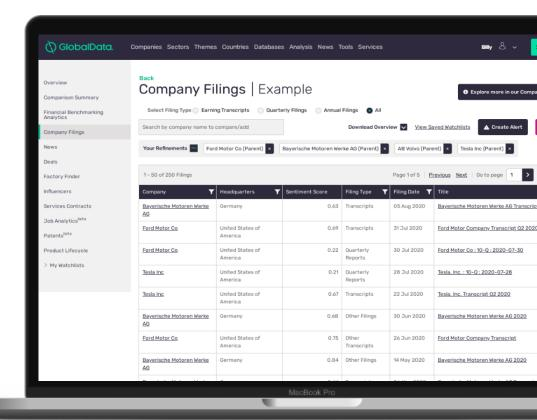
Leverage Artificial Intelligence (AI) to access timely, gold standard and granular intelligence into the key factors shaping competitor and customer performance.

+ Company Filings

Never search for filings again with all filings stored in one place, saving you and your team time



Gauge if management and analyst scores match up, with sentiment drivers for all transcripts and documents



+ Easily Filter Results

Filter by most mentioned products, brands, geographies, companies and themes to indicate key focus areas and priorities

Social Media Analytics



→ Value

Identify and track the key disruptive trends that are keeping the top digital thought leaders talking.

Description

discussions led by key opinion leaders on the disruptive technologies and macro forces that shape the world. Access 10M classified and tagged tweets each month that have been processed by advanced AI techniques.

50+ influencer dashboards help you track social media (Twitter and Reddit)

VC Influencers

Identify and track the trends that are keeping the top digital venture capital thought leaders talking



CEOs Influencers

Identify and track discussions led by the CEOs of the top global companies



DisruptiveTech

Gain insight into the major disrupting players in the Tech space; an early warning system driven by business-to-business thought leaders

Job Analytics



→ Value

Uncover hiring activity to predict the strategic movements of the selected companies.

→ Description

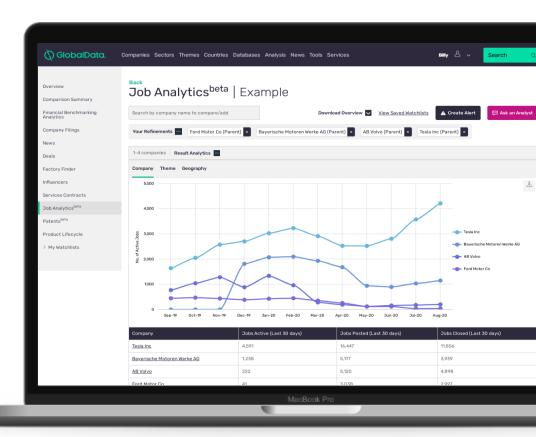
Access job listings from the career pages of 15K+ companies with over 2M active jobs, each tagged to Themes, Geographies, Sectors and more. Understand what roles/functions a company is hiring for, and discover what this means in terms of the risks they are preparing for and their strategic focus.

+ Active Job Openings

Determine the strength of company's of interest: are they actively hiring?



Predict their strategy by seeing which themes they are investing in



Geography

Spot early if they are expanding to different markets or opening up new production plants

Deals



→ Value

Never miss out on a deal with access to sector-specific insights, enabling you to uncover the latest competitor deal activity, deal value and volume trends, analytics, league tables and detailed profiles of investors and advisors.

→ Description

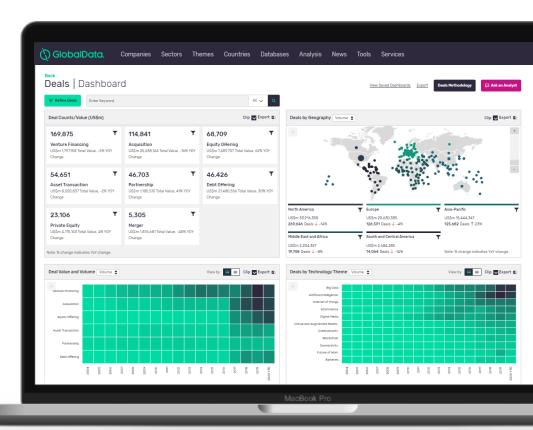
Track market activity with a database of global mergers and acquisitions, private equity deals, venture finance deals, private placements, IPOs and partnerships.

+ Monitor Investment Activity

Identify hotspots of investment activity and capitalize on investment opportunities



Determine where money is flowing and understand which companies the smartest investors are buying



Themes Showcase

See the number of deals taking place by theme and their total value

COVID-19 Country Dashboard



→ Value

Understand the global progress of the pandemic in more detail with daily news, research, and opinions to help you plan a winning strategy for your business. Assess the ongoing impact on countries that are most relevant to you and understand how specific markets are being shaped by the pandemic.

→ Description

Access an expansive database and leverage tools and analytics to help you understand the full impact of COVID-19 across sectors, regions and companies. A dynamic, real-time tracker, tracking key indicators for 50 countries majorly affected by COVID-19.

+ Country Comparison

Generate graphs that lets you compare the impact that the pandemic is having on different countries



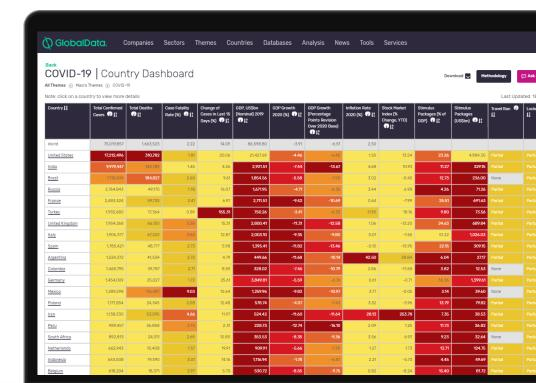
Monitor Developments

Monitor the fast-changing developments around the pandemic and their effects on your business



The 'New Normal'

Understand how to position your company for the 'new normal'



Macroeconomic Database



→ Value

Conduct comparative analysis of macroeconomic and industry drivers for over 200 countries, with access to circa 1,000 measures including macroeconomic and industry-related macro data.

→ Description

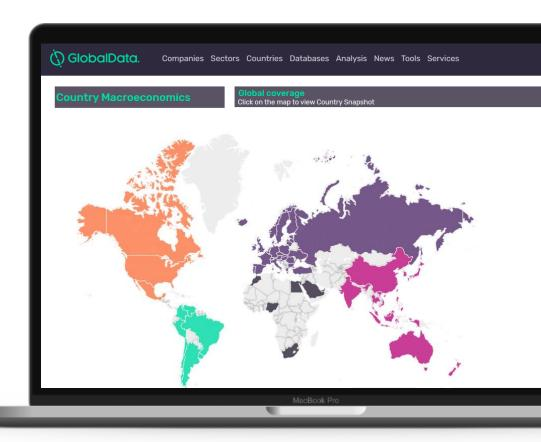
Build and back your market analysis with underlying macroeconomic fundamentals. Understand correlations between markets of interest and multiple macroeconomic indicators with over 60 years of data for key datasets. Find systemic reasons for market trends and let your clients know if they need to stay in, move from, or enter into new regions.

Countries

Assess over 700 macroeconomic indicators for over 200 countries



View over 250 underlying macro indicators for 10 key industries



Dimensions

Analyze measures across economy, demographics, labor force & employment, education, environment and households & income

City Profiles



→ Value

Understand the socio-economic and industrial behavior driving urban growth with detailed analysis on almost 200 of the most prominent cities in the world.

→ Description

Over 300 indicators for each city, covering macroeconomic and sociodemographic factors that will impact your business decisions.

+ Business Environment

Access expert analysis enables you to gauge the business environment of major cities worldwide



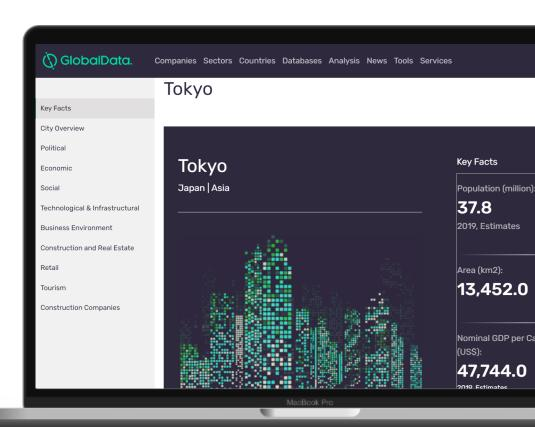
Forecasts to 2025

And all data starting from 2000, making geographic statistical analysis more robust



+ Latest Deals

Discover the latest deals connected to the city that you're reviewing



City Economics



→ Value

Compare the world's most important cities, with comprehensive socioeconomic data and forecasts for more than 3,000 cities across the globe.

Description

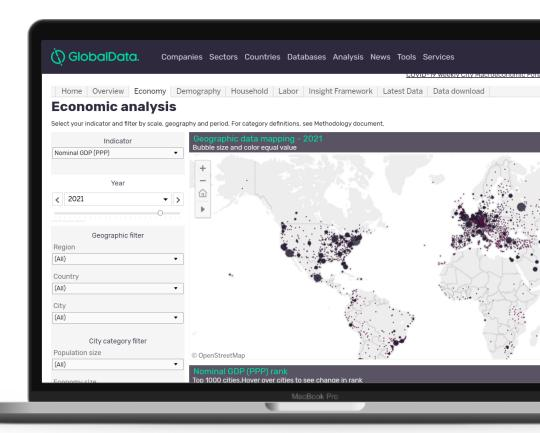
The most complete database of city intelligence in the world with indicators across five categories per city: demographic, economic, employment, Household & income, and expenditure.

+ Global Overview

Drill down into city economic data and forecasts through an interactive world map



Uncover key demographic trends and make insightful city comparisons



Labor Analysis

Assess current and historical employment rates and assess forecasts up to 2025

Global Ads



→ Value

Assess the leading brands' advertising themes and trends in order to respond to competitor messaging and position your client's brand more effectively. Benchmark your advertising campaigns against product category leaders and explore their advertising messages and claims.

→ Description

An easy to use, real-time database providing advertising intelligence for more than 950K adverts and content posts. Access real-time advertising intelligence from the world's leading brands for over 50 markets globally.

+ Multi-channel Advertising

Assess paid content from TV and print media, to brand-owned communications via social media such as YouTube, Facebook and Weibo



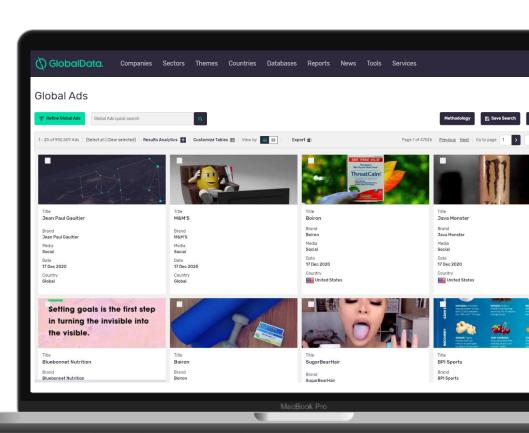
Refine Searches

Filter through almost a million ads by brand, country, company, date, media type and Ad ID



Watch Ads

All video media ads can be watched within GloabalData Explorer



Surveys



→ Value

Gauge consumer and business professionals' sentiment using a mix of sector surveys and COVID-19 polls data. Make better, more informed business decisions by leveraging current consumer and business insight.

→ Description

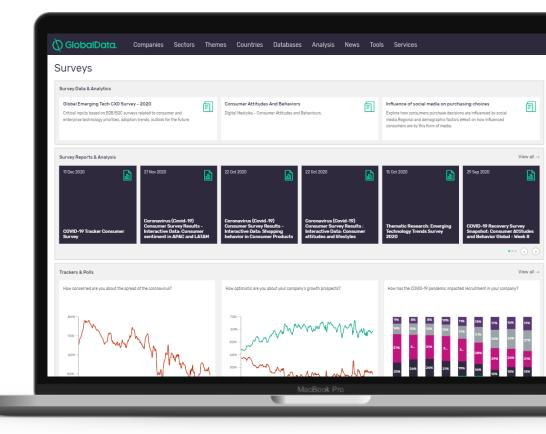
Access data from polls and surveys related to consumer and enterprise concerns, priorities, adoption trends and outlook for the future; complemented by relevant survey driven analysis and insights.

+ Survey Data & Analytics

Investigate survey responses with interactive data models that allow you to filter datasets by sector, region, country, gender, age and more

+ Tech Trend Surveys

Understand how prepared industries are for the digital disruption that is coming their way



+ Trackers & Polls

Repository of live and closed polls primarily related to the COVID-19 situation

Theme Evolution Indicator



→ Value

Track the evolution of the disruptive technologies space and monitor activity trends, along with insights into the strength of companies offering these technologies.

Description

Track the global evolution of the 15 most prominent emerging technologies, allowing you to identify underlying technology trends and invest in the right themes. Gain a consolidated view on the strength of the companies offering these technologies and the confidence of their investors, ensuring that you build only the most successful investment strategies.

Theme Evolution Indicatorbeta | Overview GlobalData theme-evolution-indicator helps track the evolution of emerging technologies, globally. It provides an insight into activity trends in disruptive technologies' space, along with offering a Funding by Region Index T 💋 Clip 😎 🔼 🖽 Funding by Stage of Financing Index T 🖺 Clip 😎 🔼 🖽 1 Year 2 Years 3 Years Max

+ Trending Themes

Invest in the right themes by comparing which themes are trending



Deal Momentum Index

Identify investment flow and trends across regions for tech themes by evaluating venture financing deals



+ Funding by Region Index

Recognize the geographies where a tech theme is in major growth versus areas of slower investment

Sector Activity Indicators



→ Value

Gain a consolidated view of the current health of industry sectors and assess your own position versus the market. Monitor the overall health of each sector and compare up to four sectors at a time.

Description

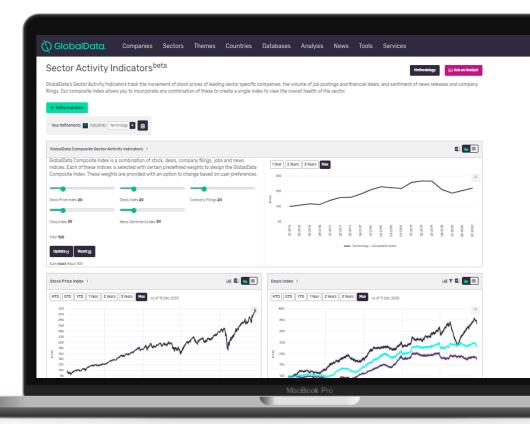
Track the movement of stock prices of leading sector specific companies; the volume of job postings and financial deals; and sentiment of news releases and company filings. Our composite index allows you to incorporate any combination of these to create a single index to view the overall health of the sector.

News Sentiment

Track positive and negative sectoral sentiments based on news articles by each company

Company Filings Sentiment

Monitor an aggregated view of positive and negative sentiment within earnings filings and transcripts each quarter



Deals Index

Track the volume of financial deals by type; M&A, PE and VC, and overall

Smart Money Analytics



→ Value

Tracking thousands of sources on a daily basis and leveraging robust technology, Smart Money Analytics searches, identifies, analyzes and visualizes venture investments to give you a unique insight into the global Fintech market.

→ Description

Providing data and insight on venture investments, discover who the leading investors are across different regions, countries and trends. Access a comprehensive database of fintech deals, including historic data starting from 2014, to pinpoint the investment activity that interests you.

+ Geographic Coverage

Spanning 69 major markets across all regions, see the investment activity per country, the sub-sectors receiving investment, and the VC Firms investing

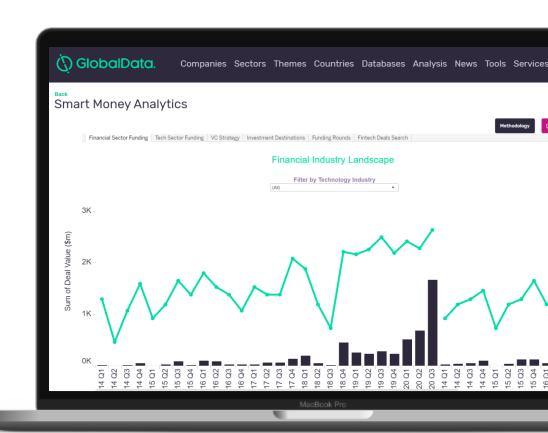


Funding Rounds

Assess month-on-month deal volume and deal value by funding round

+ VC Strategy

Identify the investment strategy of 1,000s of Venture Capital firms operating within the fintech market



Product Launch Analytics

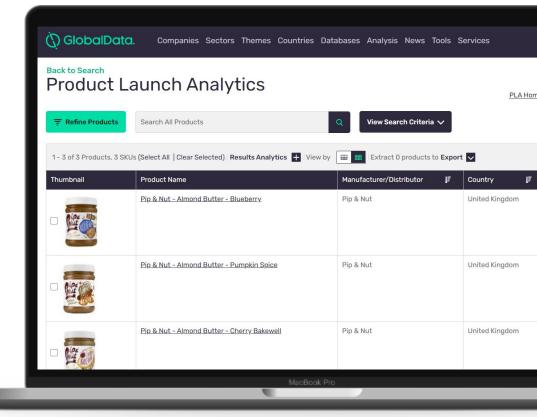


→ Value

Generate product innovation ideas and identify gaps and opportunities by analysing the latest on-trend product launches from over 50 markets around the world. Monitor the most innovative launches across categories and geographies and understand which products highlight the direction of future innovation.

→ Description

Capturing the latest FMCG launches in the global retail space that stand out from the competition and have the potential to be a disruptive presence in the market. The database tracks 1,000 new innovations per month, delivering daily insights on latest in-store product innovations.



+ Product Innovation

Over 20 searchable fields lets you identify the innovative product features that are being launched in your category



Consumer Sentiment

Access consumer surveys integrated into product reports; a powerful feature that links innovation to consumer sentiments



Brand Innovation

Find out which brands are most actively innovating in a given country and category

Tenders

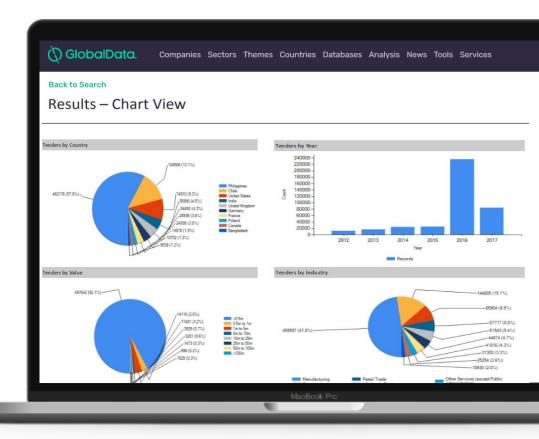


→ Value

A machine-driven global contracts and tenders intelligence database providing you with timely and informed decision making on business opportunities.

Description

Publishing over 1.25 million tenders and contracts per year, tracking 3,000 sources across 177 countries, the database contains over 15 million tenders and contracts, with an average weekly publication of over 22K tenders.



+ Advanced Search

Utilize powerful search functionality to identify tenders based on industry, geography, contract value, vendor name, client name and more



Access Contacts

Search, through multiple parameters, a directory of over 150K contact details for executives handlining procurement



Evaluate Bids

In the Tender View, the Evaluate Bid option lets you rate tenders on 6 parameters, giving you a Go/No Go result, according to your thresholds

Healthcare Provider Dashboard





Better understand global hospital networks and assess the healthcare infrastructure trends, partnership opportunities, and M&A activities taking place.

→ Description

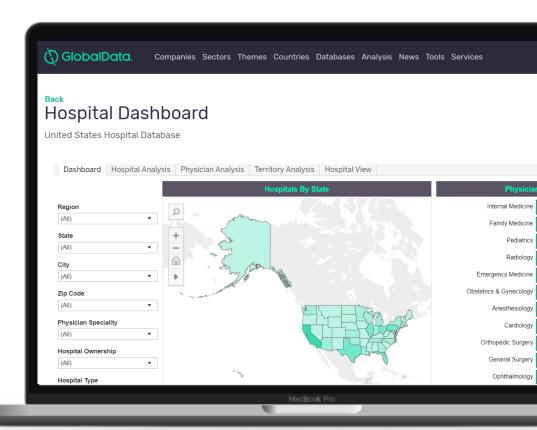
Access the most comprehensive and up-to-date information on hospitals, physicians, and other healthcare providers for 25 countries, representing 58% of the world's population. Coverage includes; financials, contact details, type of hospital, supplier details, procurement cycles, payors affiliated with the healthcare facilities and more.

+ Track the Funds Flow Identify the suppliers and payors

Identify the suppliers and payors of each hospital and track the funds flow



Understand the healthcare infrastructure trends taking place by country, region or hospital type



+ Hospital Ownership

Identify the owners of each hospital, and access contact information

Dedicated Client Support

We ensure global 24/7 multi-channel support and engagement

Training Calls & Webinars offer interactive, insight-led sessions

Responsive teams who save you time by providing proactive support

On site support and self-service offering instant solutions


Product Tours help you get to grips with new and existing features

Notifications keep you informed of the latest releases

Help Center contains support guides, recommendations and top tips

Ask an Analyst at any time if you need fast assistance with a query

Regular usage reports showing user engagement to determine ROI





Thank you

Contact Us

Aaron Scovell

Account Director

020 7947 2922

Aaron.scovell@Marketline.com

GlobalData.com

